

Q3 Economic and Markets Update



Hosted by
Robert McCullough
Head of Organisational

Head of Organisational Development



The Outlook for the UK and Northern Ireland Economies

Conor Lambe is the Chief Economist at Danske Bank, acting as the Bank's spokesperson and a trusted subject matter expert on all UK and Northern Ireland economic and related matters.

Conor is responsible for Danske Bank's Quarterly Sectoral Forecasts and Consumer Confidence Index

Conor Lambe, Danske Bank Chief Economist

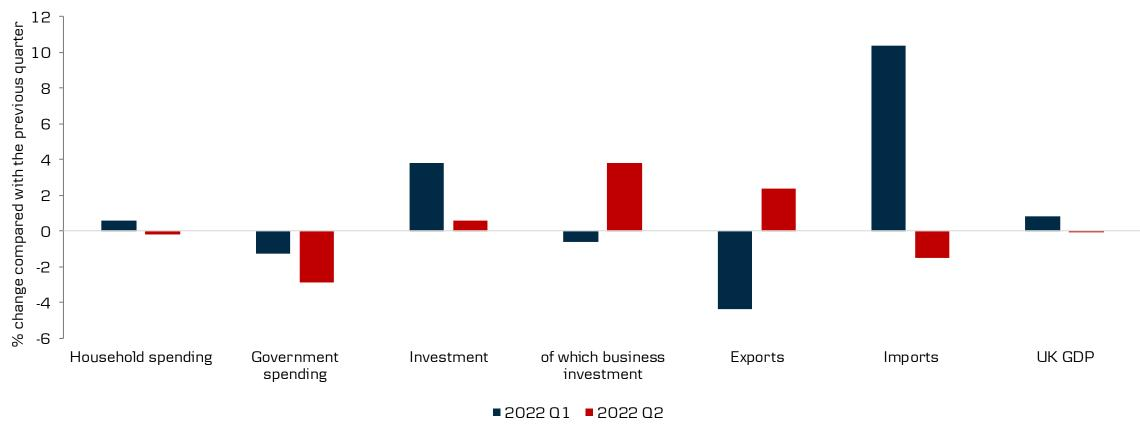
Danske Advantage webinar
07 September 2022







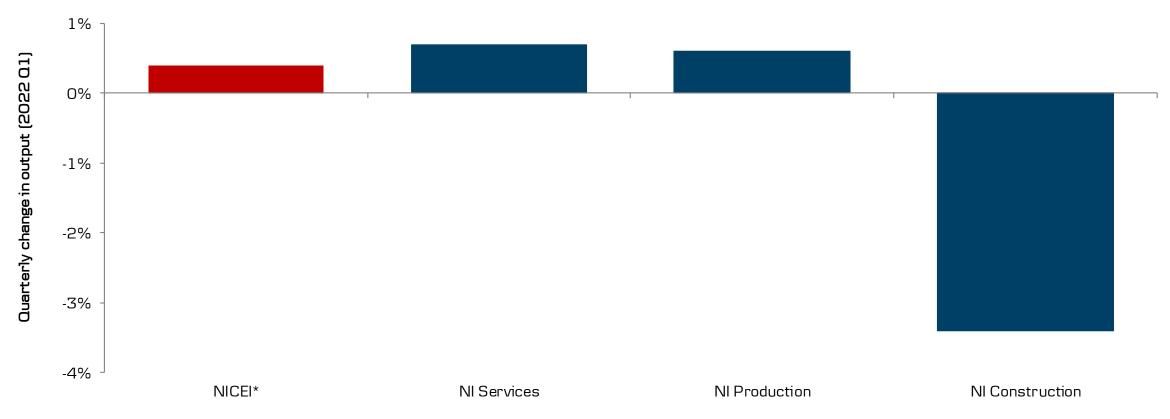
The UK economy grew in the first quarter of 2022 but contracted in the second quarter of the year



Source: ONS



The NI economy expanded in 2022 Q1 with the services and production sectors growing but construction contracted

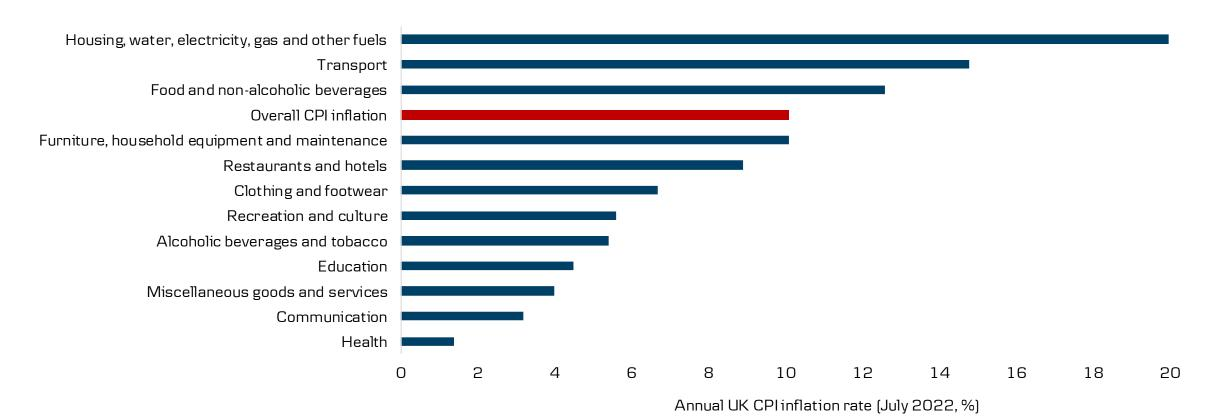


Source: NISRA

^{*}Northern Ireland Composite Economic Index - a quarterly measure of how the NI economy is performing



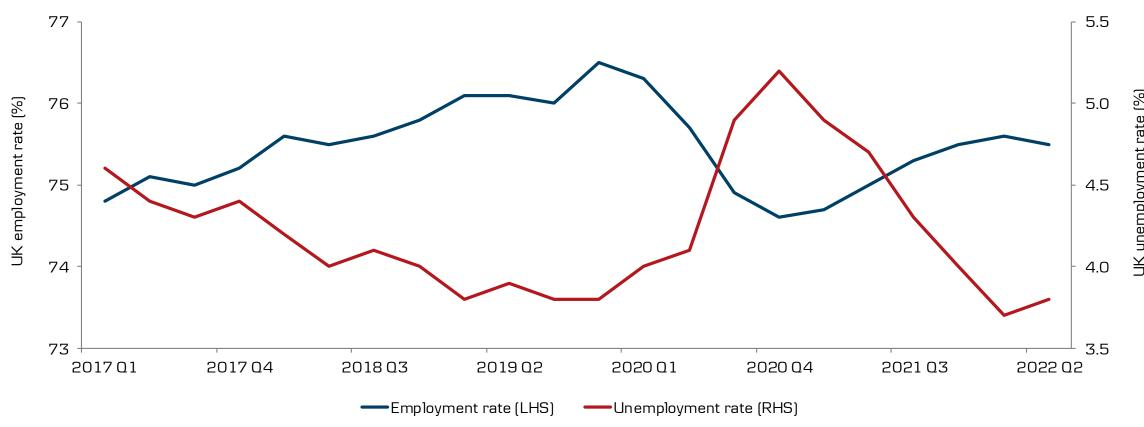
Inflation in the UK increased to 10.1% in July 2022, more than five times higher than the Bank of England's 2% target rate



Source: ONS

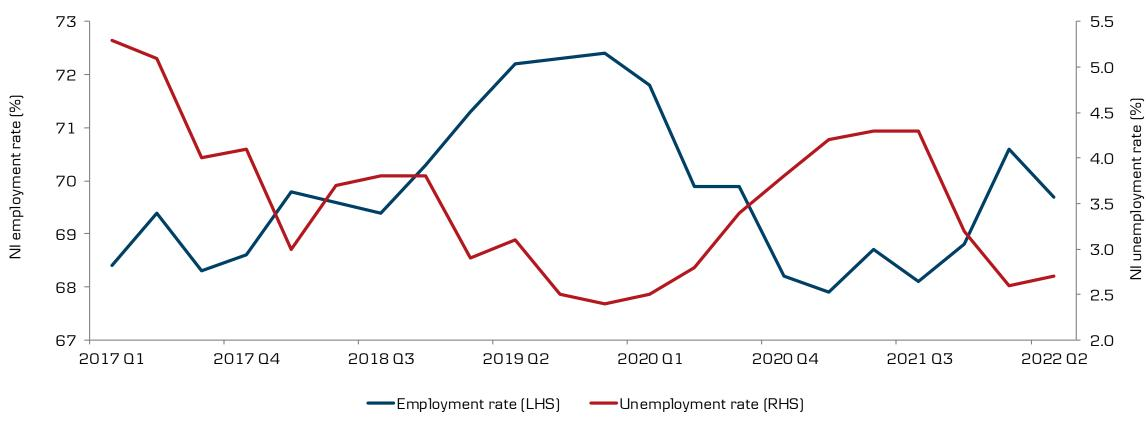


The UK labour market is in a relatively strong position with an unemployment rate of 3.8% recorded for 2022 Q2





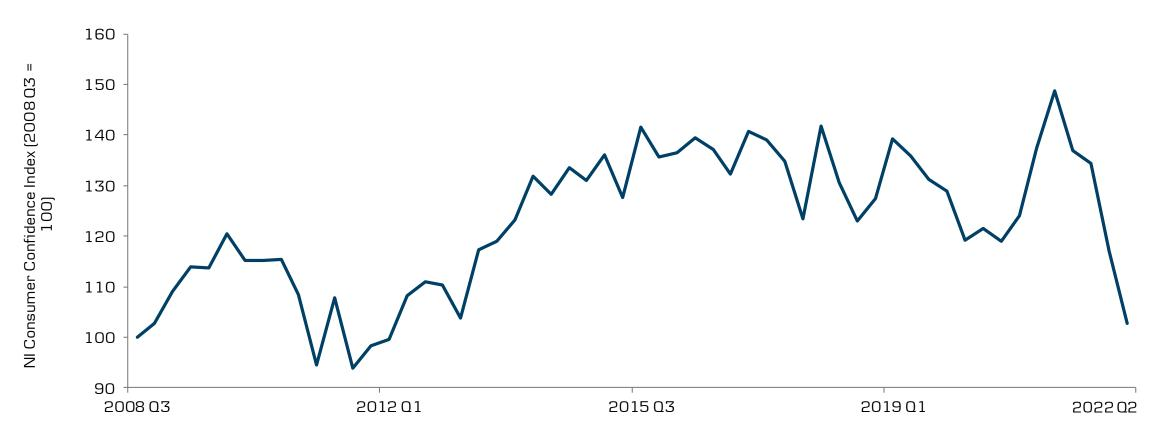
In Northern Ireland, the labour market is also in a robust position with an unemployment rate of 2.7%



Source: ONS



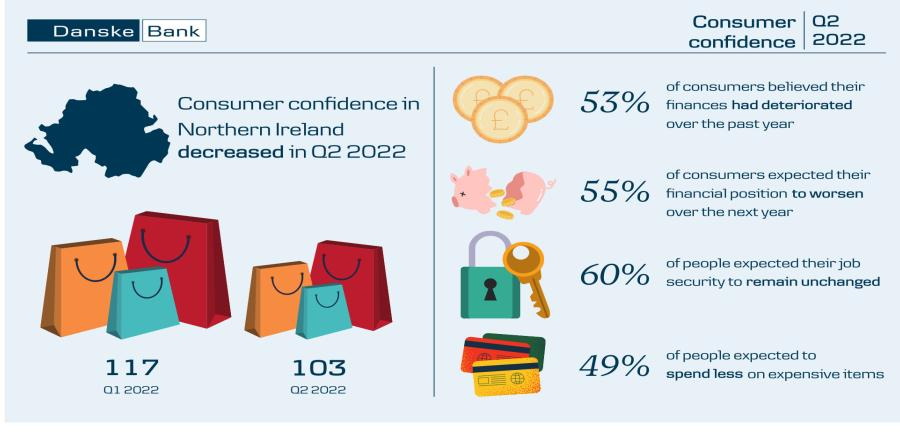
Consumer confidence in Northern Ireland fell sharply both over the quarter and the year in 2022 Q2



Source: Danske Bank Northern Ireland Consumer Confidence Index 2022 02



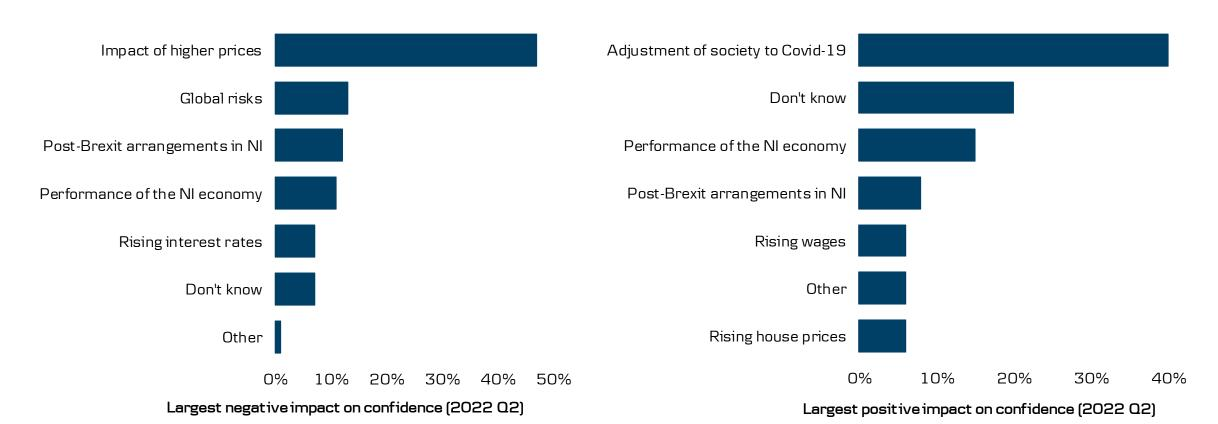
People were less confident about their current finances, future finances, job security and expected spending on expensive items



Source: Danske Bank Northern Ireland Consumer Confidence Index 2022 02



The fall in confidence can mainly be attributed to the impact of higher inflation on household finances



Source: Danske Bank Northern Ireland Consumer Confidence Index 2022 02



The outlook is particularly uncertain but there are several factors which we expect to impact the performance of the economy



High inflation eroding real incomes and squeezing consumer spending



Strong labour market providing some support to consumers



Changes to fiscal policy



Tighter monetary policy with further base rate rises expected this year



Extra trade frictions due to Brexit



Recovery in business investment



There are several risks and uncertainties which could impact the performance of the economy

Persistent inflation and supply chain disruption

The war in Ukraine

Political uncertainty, including around the post-Brexit trading arrangements

Coronavirus



Thankyou

Conor Lambe Chief Economist at Danske Bank

conor.lambe@danskebank.co.uk





Reports available at www.danskebank.co.uk/economy



This presentation is for information purposes only, is not intended as an offer or solicitation, nor is it the intention of the Bank to create legal relations on the basis of the information contained in it. So far as the law or regulation allow, we disclaim any warranty or representation as to the accuracy or reliability of the information and statements in this presentation. We will not be liable for any loss or damage suffered from relying on this content. This presentation does not purport to contain all relevant information. Recipients should not rely on its contents but should make their own assessment and seek professional advice relevant to their circumstances.

Danske Bank is a trading name of Northern Bank Limited which is authorised by the Prudential Regulation Authority and regulated by the Financial Conduct Authority and the Prudential Regulation Authority. Registered in Northern Ireland (registered number R568). Registered Office: Donegall Square West Belfast BT1 6JS. Northern Bank Limited is a member of the Danske Bank Group.

© Copyright Danske Bank. 2022. All rights reserved. The contents of this presentation, ether in whole or in part, may not be reproduced, stored or transmitted without prior written permission from Danske Bank.


Introduction

Interest Rate & FX Risk

John-Paul Coleman is Head of Treasury & Markets, managing the Bank's funding, liquidity, Foreign Exchange (FX) and interest rate risk and leading a team of specialists in hedging (FX) and interest rate risk. John-Paul is a Chartered Financial Analyst with over 20 years' experience in national and international banks working in Dublin, London and Belfast.

John-Paul Coleman, Danske Bank Head of Treasury & Markets



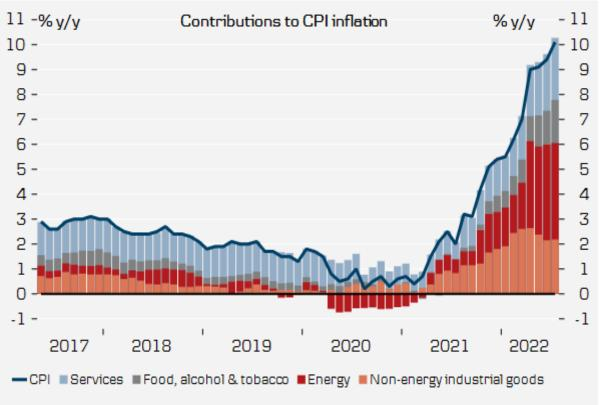


Inflation continuing to reach new highs in the UK



Expectation inflation will go to new highs and stay above target for longer





Central Banks playing catch-upon.....

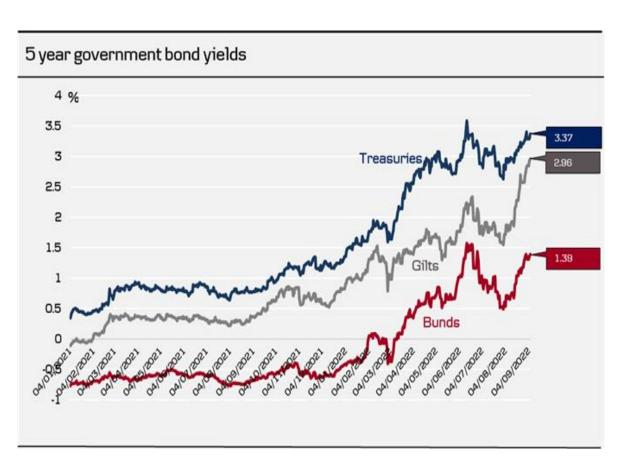
BOE increased Base rate to 1.75%, 50bps increase biggest in 27 years FED raise by 75bps in both June and July to 2.25-2.5%, largest raises in a single meeting since 1994

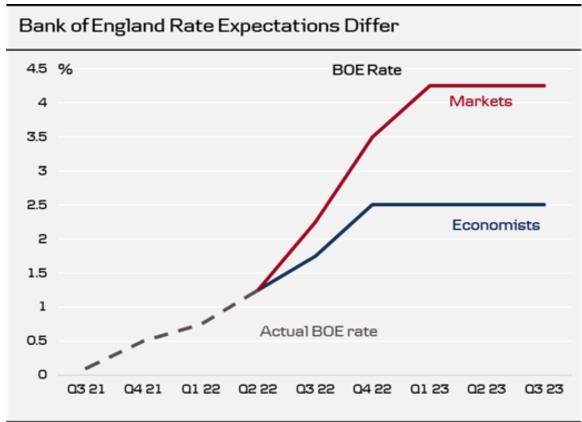
ECB increased interest rates by 50bp in July, first rate rise since 2011 and rates now at 0%.

Interest Rate Expectations-Rising!



Both the market and economist expect rates to go higher but not at same pace

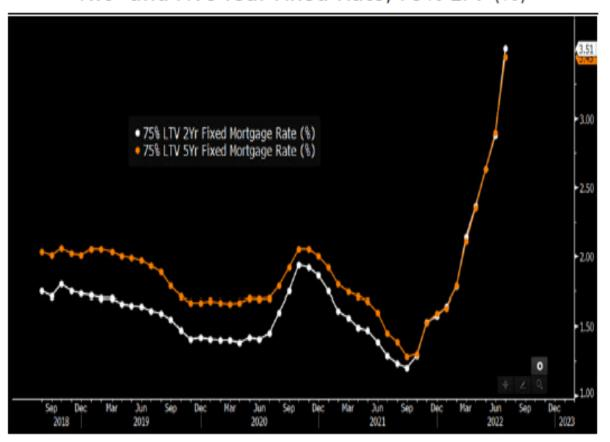


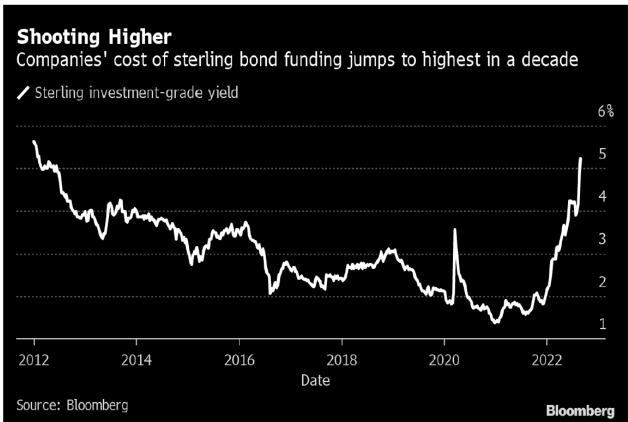


Fixed Rate Lending Rates are Rising



Two- and Five-Year Fixed-Rate, 75% LTV (%)





Source: Bank of England

FX Markets

- GBP down 15% against USD YTD
- Worst monthly performance in August since Brexit vote
- Near to 40 year lows

 Risk of weak GBP stoking inflation further

- EUR/USD reaching 20 year low
- Market more focused on European energy crisis than interest rates

GBP/USDFX (historical trend)





Source: Bloomberg:

GBP/USD Forecast



Cumana		CDD/UCD for			
Currency		GBP/USD - forecast			
As of	5 th September 2022				
	Q4 2022	Q1 2023	Q2 2023	Q3 2023	
Low	1.06	1.02	1.05	1.08	
High	1.26	1.28	1.30	1.26	
Mean	1.17	1.18	1.20	1.19	
urce: Bloomberg					

Please note that these forecasts reflect the consensus view of a number of Market participants at a point in time ,

are not a recommendation to transact and may not reflect actual rates at the various future dates.

GBP/EURFX (historical trend)

ADVANTAGE



GBP/EURForecast



Currency		GBP/EUR - forecast			
As of	5 th September 2022				
	Q4 2022	Q1 2023	Q2 2023	Q3 2023	
Low	1.11	1.09	1.09	1.08	
High	1.23	1.23	1.25	1.16	
Mean	1.17	1.16	1.16	1.13	
ource: Bloomberg					

Please note that these forecasts reflect the consensus view of a number of Market participants at a point in time,

are not a recommendation to transact and may not reflect actual rates at the various future dates.



Managing your FX and Interest Rate Risk...hope for the best, plan for the worst

Markets can move quickly and not always in your favour. What is my exposure to currency and interest rate risk and over how long?

What is the impact to my business if the moves against me?

That's all

ADVANTAGE Danske Bank

Thankyou

John-Paul Coleman

Head of Treasury & Markets at Danske Bank

jco@danskebank.co.uk



@PaulcolemanJohn



John Paul Coleman



The content of this presentation is for information purposes only and is not specifically designed to help you decide whether or not it is appropriate for your business to hedge any potential foreign exchange exposure. This information does not contain any form of investment, tax or legal advice. It does not amount to investment advice or make any recommendation in any financial instruments, investments or products. It is not intended as an offer or solicitation. Before deciding whether or not to enter into a foreign exchange risk management solution, we recommend that you take independent financial advice. Spot transactions and forward transactions when used to cover a commercial position are not "designated investments" as defined in the Financial Services and Markets Act 2000 (the Act) and therefore do not benefit from the protections of the Act or the rules of the Financial Conduct Authority. Currency options, even when used to cover a commercial position, are "designated investments" under the Act.

Danske Bank


Why it's time to act on the Act

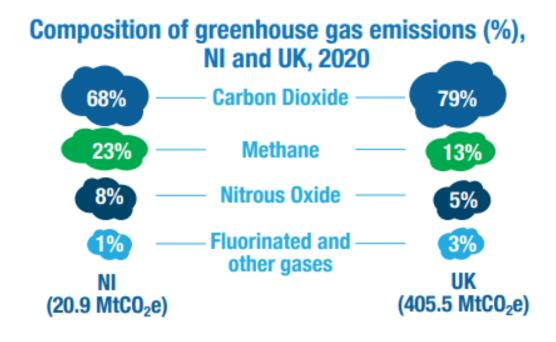
Chris Martin, Head of Sustainability, Danske Bank UK



Emissions outputs in NI are dominated by a number of key areas

Agriculture was the largest emitting sector of NI greenhouse gas emissions in 2020







What impacts might the Climate Change Act have?



Net-zero commitments












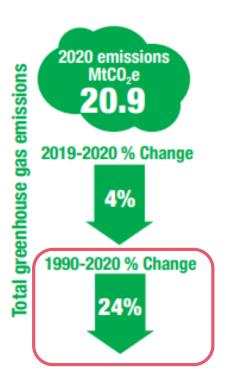
Net-zero commitments

Climate Change Act - targets

2050 Net Zero (Methane target 46%) <u>2030</u> 48%



Agriculture	1 6%
Business	-29%
Energy Supply	-46%
Land use, land use change & forestry	-16%
Residential	-22%
Transport	-2%
Waste Management	-60%
Other	-70%








Policy & Regulation

Climate Change Act






Additional Targets

- 80% of electricity from renewables by 2030
 - 70% of waste recycled by 2030
- 10% of transport budget on active travel









Finance

£2.2 bn pa 2023-2050 split

£0.55bn pa

£1.65bn pa










Energy Supply £231m









Finance



Clean transportation



Renewable energy



Transmission & energy storage



Green & energy efficient buildings



Environmentally sustainable management of living natural resources & land use



Sustainable water & wastewater management



Pollution prevention & control

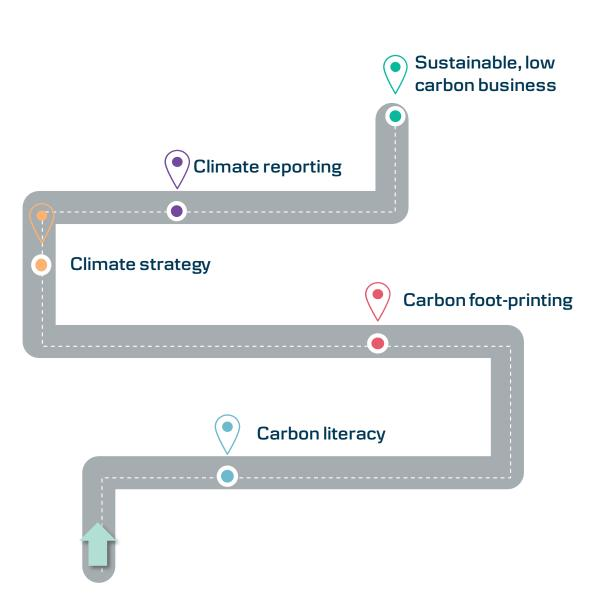


Climate change adaption



People

What skills might you need in your business to navigate the journey required by the Climate Change Act?







Danske / BITC Climate Action Programme

	Month 1	Month 2	Month 3	Month 4
	UNDERSTAND	MEASURE	PLAN	СОММІТ
Activity delivered by BITC NI	Carbon Literacy training One day worth of training on climate change, causes and consequences, and taking action Delivered to all participants at the same time 1 to 1.5 hours per week over 4 weeks, face to face delivery on an online platform	Carbon Footprinting advisory workshop • 2-hour bespoke workshop • Delivered individually to each participating company • Participant will understand the carbon footprinting method and how to measure its carbon footprint	Defining a mitigation strategy advisory workshop • 2-hour bespoke workshop • Delivered individually to each participating company • Participant will understand how to define its strategy to reduce GHG emissions	Climate Action Pledge signing event • Joint event with all participants • An opportunity both for sponsor and participants to communicate their engagement
Activity to be conducted by the participating organisation	Self-study • 1 hour per week per individual participant, to comply with the Carbon Literacy certification	Measure its organisational footprint • A template will be provided to support the participant	Define its mitigation strategy • Templates and methods will be provided to support the participant	Communicate on the organisation's engagement
Key take-away for participant and progress on its climate journey	Understanding the business case for action on climate	Knowing its starting point / baseline	Envisioning the target and the journey to reach it	Public commitment and joining a movement



Acting on the Climate Change Act will ultimately

Benefit customers...

...benefit business...

...benefit the environment.







Thank you



chris.martin@danskebank.co.uk



@chrisjamartin



www.linkedin.com/in/chris-martin-danskeuk



A&D

We will endeavor to answer as many questions as we can in connection with todays presentations.

A copy of today's recording and presentation can be accessed from our Danske Advantage resource page on our website @

<u>danskebank.co.uk/business/advantage</u>